Kauai Community College

Online New Student Orientation

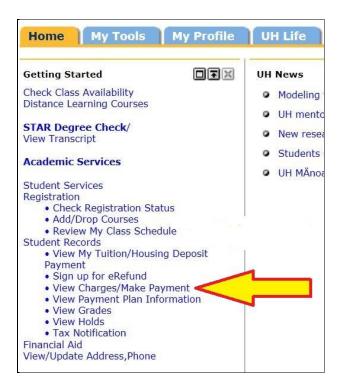
Make a Payment

The University of Hawaii System Bursar's Office manages billing, payments, and refunds for student tuition and fees. Once registered for classes your bill will be viewable through MyUH Portal. A tuition bill will **not** be mailed to you. Payments are accepted in person, by mail or online. The Business Office is located in the One Stop Center and is open for collections from 8:00 am to 3:30 pm, Monday through Friday (closed on holidays). Payments submitted by mail should be addressed to:

Kauai Community College Business Office 3-1901 Kaumualii Highway Lihue, HI 96766

To submit a payment online, login to MyUH Portal and on the Home Page select View My Charges/Make a Payment.





To make an online payment, select "Click here to access the Student Account Home Page".

View My Charges, Make a Payment, eRefund Sign-up

Please remember to

By registering for classes, you accept financial responsibility for payment of charges for other registration fees, room, meal plans, and collection costs that the University of Haw

Students who fail to meet the payment deadline are subject to financial obligation holds. It is your course, drop the course in the 100% tuition refund period to avoid financial or academic penalties (Student activity fees are non-refundable after the semester begins unless a system-wide complete

Sign up for eRefund!

Click here to sign up for eRefunds, to have your refund deposited directly in

Payment Information

- Payment will be applied to oldest unpaid balances first, even if the charge is
- A financial hold will be placed on your student account or you may be dis-ei
- View My Account (charges and payments) for Each Term
 -After payment, print "View My Account for Each Term" page for your record
- View Payment Deadlines and policies for each institution
- If you are paying a financial obligation which resulted in a hold on your reco

Click here to access the Student Account Home Page

Click here to access the Student Account Home Page

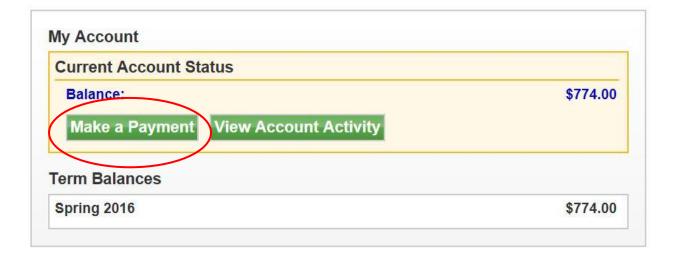
Access the Student Account Home Page using the link above to:

- · Make an online payment
- Set up an authorized user on your account.
- · Sign up for a payment plan
- Sign up for eRefund (direct deposit to U.S. bank account only)
- View your payment profile

You will then be redirected to The University of Hawaii System Student Account Home Page

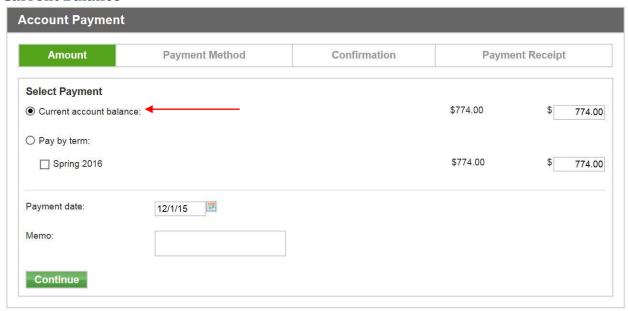


Carefully review your Balance and select Make a Payment.

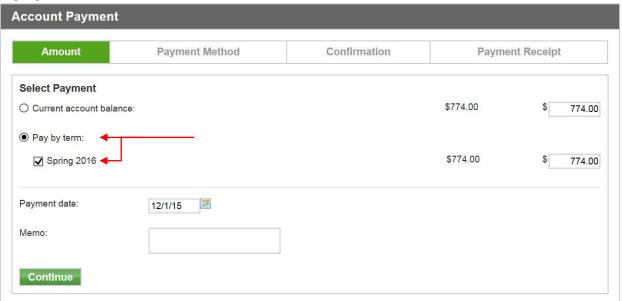


You will then be asked to select charges you wish to pay for. You may select your current account balance or select charges for a specific term.

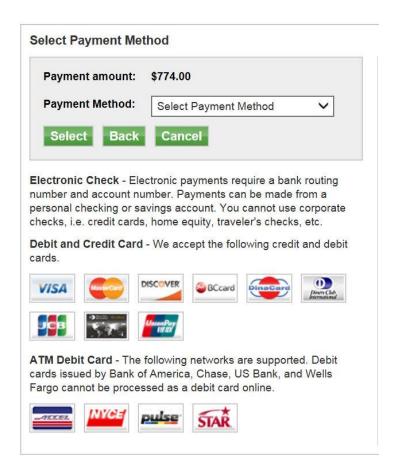
Current Balance



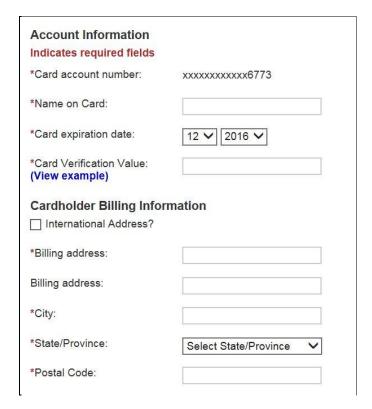
Pay by Term



You will then be asked to select a payment method. The two methods of payment are Electronic Check, which requires a bank routing number and account number, and Debit or Credit Card.



Enter your card information and cardholder billing information.



Review the payment details (payment date, amount paid, account number, etc), then press the "Submit Payment" button to make your payment. Once a payment is submitted, it cannot be reversed.

Amount	Payment Method	Confirmation	Payment Receipt
Submit Payment			
Please review the trans	action details, then submit your payment.		
Payment date:		12/2/15	
Payment Amount:		\$414.00	
Payment type:		Debit Card	
Card account number:		xxxxxxxxxxx6773	
Name on Card:		Student Name	
Card expiration date:		12/16	
Credit card type:		Visa	
Paid to:		University of Hawaii	
		UNITED STATES	
Billing address:		PO Box 123	
City:		Lihue	
State/Province:		HI	
Postal Code:		96766	
E-mail:		username@hawaii.edu	
By selecting the Submit	t Payment button you are agreeing to the L	Jniversity of Hawaii Refund Polici	ies".
Submit Payment	Back Cancel		